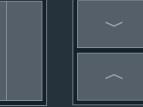


Design Styles WINDOWS AND DOORS



Sliding






Awning



Fixed Lite Casement







Sliding



Double Hung

Bi-fold

Louvre

Hinged



- All diagrams shown as viewed from the exterior.
- · All measurements are in millimetres and are coded for ordering purposes.
- Height is always indicated first sizes are finished sizes and do not include building-in fin.
- Please state left or right-hand opening as viewed from the exterior of the building when ordering.
- Timber reveal lining is available.
- Timber reveal lining is not fitted to the door sill.
- · Building in and prepared opening ties are available for both window and door products.
- All doors are fitted with safety glass and motif.
- Large windows may need motif. Confirm with a North East Glass sales representative.
- Heavy duty sections may be used depending on the product size and required wind pressure.
- Non-standard sizes and configurations are available on request.



Traditional Colonial Australian Colonial





SF1218 Traditional Federation

SF1218 Australian Federation







Product Care GUIDE

Maintenance of Powder Coated Aluminium Finishes

- In a rural atmosphere, cleaning may not be needed more frequently than every 6 months.
- In industrial and marine environments, more frequent cleaning (e.g. monthly, every 3 months is necessary).
- It is critical that non-abrasive mild detergent solution is used for cleaning.
- Add the non-abrasive mild detergent solution to a bucket of warm water.
- Wet a clean, soft rag then wipe the aluminium.
- Make sure that the surfaces are thoroughly rinsed after cleaning to remove all residues.

Maintenance of Window and Door Glass

- All glass surfaces should be kept clean by prompt removal of all dirt.
- Use clean water and soft, clean rag as buttons or grit can scratch the glass.
- In some instances, a small amount of mild detergent may be of some benefit. However, DO NOT use any form of abrasive cleaner or household cleaners.
- When using detergent make sure that the surfaces are rinsed well after cleaning to remove any detergent residue.

Special instructions for Solar Comfort glass, and other Low-E coated glass products

- The special coating on these types of glass is generally more difficult to clean.
- Use only soft, clean cloth, free from grit or buttons with a mild soap or detergent and water or recommended glass cleaner solution.
- Make sure to dry off excess water.
- DO NOT use abrasive cleaning agents.
- Refer to our Solar Comfort Cleaning Recommendations document for more information.

Maintenance of Hardware

- General periodic maintenance is required on all hardware supplied such as locks, hinges, catches, closers and the like.
- The external finish of hardware must be kept clean by removing any harmful residue (especially salt spray) from the surface using a non-abrasive cleaning agent.
- Internal mechanisms of locks, catches, etc should be kept in good working order by applying a light spray of lubricant (WD40, RP7 or similar).
- Care should be taken during maintenance of internal mechanisms that any finished surface (eg. paint etc) is well protected to avoid damage.

Maintenance of Window and Door Rollers

- Remove the sliding panel of the product from the inside of the house. With the window or door partly open, lift the sliding panel up into the head while tilting the bottom of the panel towards you, out over the sill. Slide the panel downwards to remove it from the frame.
- Use a vacuum cleaner with a narrow nozzle to clean the track thoroughly.
- Use a soft rag and water mixed with mild detergent to wipe the track and rollers.
- It is essential that rollers are cleaned 3-4 times a year.

Maintenance of Insect and Safety Screens

- Clean screens 3-4 times a year.
- Add a small amount of mild detergent to a bucket of warm water.
- · Remove the screen from the window.
- Hose the screen down thoroughly. Dip a soft nylon brush into the bucket of water and gently brush the screen.
- Hose down well.
- Allow the screen to dry before replacing in the window.

Maintenance of Stainless View[™] and Ali-View[™] Screens

- Stainless View[™] and Ali-View[™] screens should be cleaned at frequent intervals as indicated in the table below.
- It is important that non-abrasive mild detergent solution combined with warm water, and a clean, soft, non-abrasive cloth, are used for cleaning.
- Hand cleaning is recommended except for multi-storey buildings and large commercial projects where carefully controlled methods to loosen deposits of dirt and grime are required.
- It is essential to finish off the cleaning by thoroughly rinsing all surfaces to remove all residue.
- Fibre brushes may be used to loosen dirt and grime, but abrasive papers such as sand paper or emery paper MUST NOT be used.

Recommended Maintenance Intervals

Type of Environment	Definition of Environment	Maximum Maintenance Intervals
Mild	Being rural, away from the coast and remote industry and urban activity.	6 Months
Moderate	Being mainly urban, inland and away from heavy industrial activity.	3 Months
Tropical / Severe	Being coastal/marine, subject to salt deposition and within 15km of the eastern coast or 10km of the western coast of Australia.	2-4 Weeks

Sliding Windows STANDARD SIZES

The availability of certain sizes and configurations is dependent on the design wind load requirement as per AS2047-2014. Check with North East Glass representative to confirm availability. Sliding Windows may be subject to local variation or regulatory requirements.



Viewed from exterior: \mathbf{S} = Sliding Panel, \mathbf{F} = Fixed Panel

Arrow indicates sliding direction viewed from exterior Sliding Windows are also available in FS or FSSF configurations (minimum of 1810mm in width required)

FS FSSF


Double Hung Windows STANDARD SIZES

The availability of certain sizes and configurations is dependent on the design wind load requirement as per AS2047-2014. Check with your North East Glass representative to confirm availability. Double Hung Windows may be subject to local variation or regulatory requirements.



Awning Windows STANDARD SIZES

The availability of certain sizes and configurations is dependent on the design wind load requirement as per AS2047-2014. Check with your North East Glass representative to confirm availability. Awning Windows may be subject to local variation or regulatory requirements.

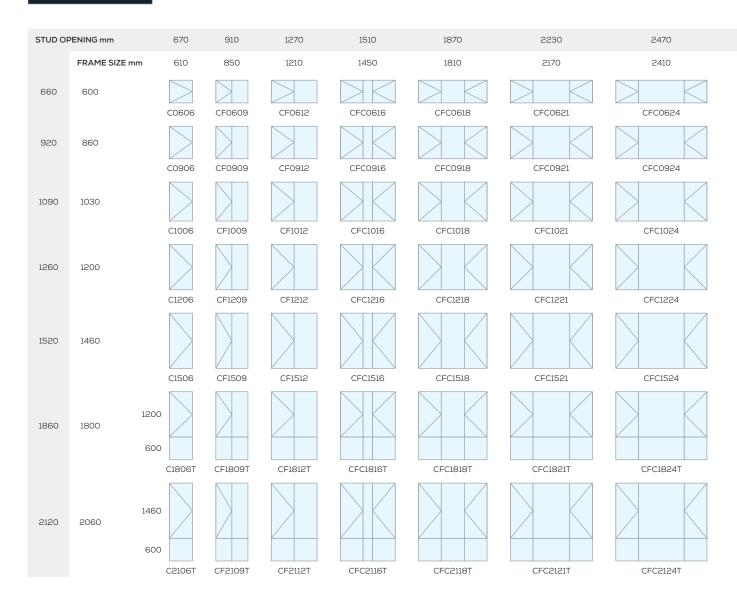


Note: All Awning Window sashes come standard with a lockable chain winder

Casement Windows STANDARD SIZES

The availability of certain sizes and configurations is dependent on the design wind load requirement as per AS2047-2014. Check with your North East Glass representative to confirm availability. Casement Windows may be subject to local variation or regulatory requirements.

ESSENTIAL



Casement Windows STANDARD SIZES

The availability of certain sizes and configurations is dependent on the design wind load requirement as per AS2047-2014. Check with your North East Glass representative to confirm availability. Louvre Windows may be subject to local variation or regulatory requirements.

SIGNATURE LB



Bi-fold Windows STANDARD SIZES

The availability of certain sizes and configurations is dependent on the design wind load requirement as per AS2047-2014. Check with your North East Glass representative to confirm availability. Bi-fold Windows may be subject to local variation or regulatory requirements.



Bi-Fold Numbering

eg: 422 (exterior view from left to right)

4	2	2
Total panels	No of panels opening to left	No of panels opening to right

The availability of certain sizes and configurations is dependent on the design wind load requirement as per AS2047-2014. Check with your North East Glass representative to confirm availability. Bay Windows may be subject to local variation or regulatory requirements.

90º Bay Window Setout

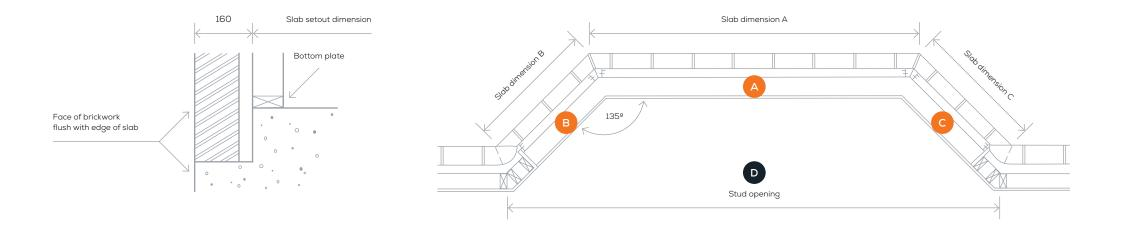
Width of window Width of window

Width of window

- A = Slab dimension A 300mmB = Slab dimension B 150mm
- C = Slab dimension C 150mm


135º Bay Window Setout

Width of window	Α	=	Slab dimension A – 140mm
Width of window	В	=	Slab dimension B – 160mm
Width of window	С	=	Slab dimension C – 160mm
Stud opening	D	=	(2 x Slab dimension B x 0.7071) + Slab dimension A – 130mm where B and C are equal
Depth of Bay window	Е	=	Slab dimension B or C x 0.7071



Sliding Doors STANDARD SIZES

The availability of certain sizes and configurations is dependent on the design wind load requirement as per AS2047-2014. Check with your North East Glass representative to confirm availability. Sliding Doors may be subject to local variation or regulatory requirements.



Viewed from exterior: **S** = Sliding Panel, **F** = Fixed Panel Arrow indicates sliding direction viewed from exterior

Sliding Doors STANDARD SIZES

The availability of certain sizes and configurations is dependent on the design wind load requirement as per AS2047-2014. Check with your North East Glass representative to confirm availability. Sliding Doors may be subject to local variation or regulatory requirements.



Viewed from exterior: S = Sliding Panel, F = Fixed Panel Arrow indicates sliding direction viewed from exterior

Sliding Doors STANDARD SIZES

The availability of certain sizes and configurations is dependent on the design wind load requirement as per AS2047-2014. Check with your North East Glass representative to confirm availability. Sliding Doors may be subject to local variation or regulatory requirements.

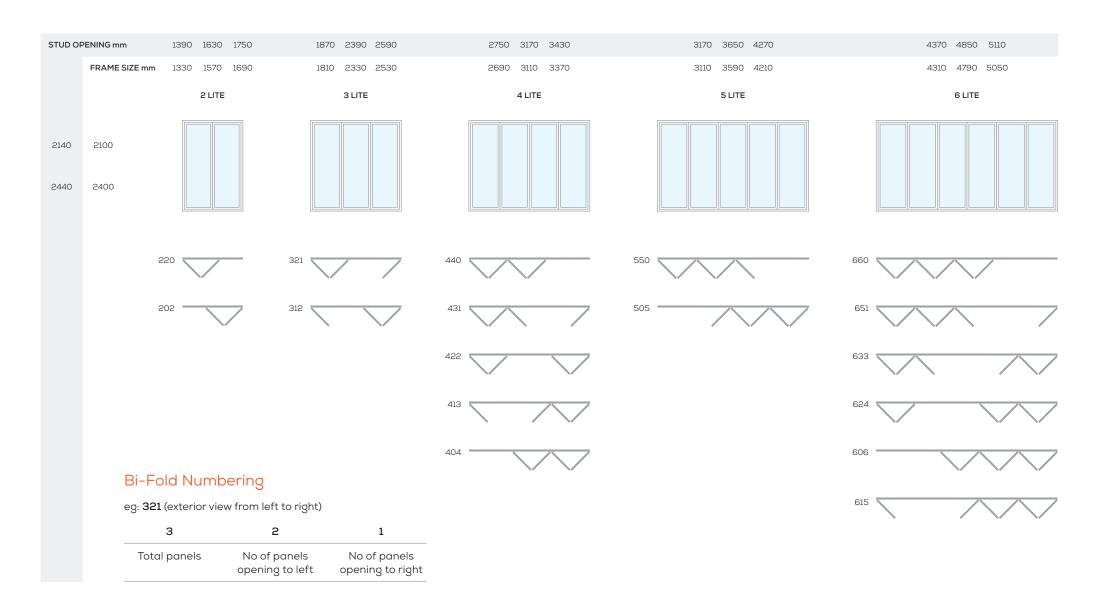


Viewed from exterior: **S** = Sliding Panel, **F** = Fixed Panel

Arrow indicates sliding direction viewed from exterior

Bi-fold Doors STANDARD SIZES

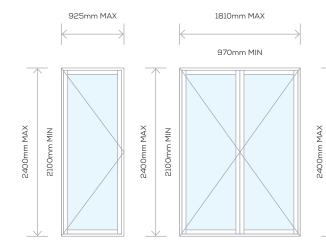
The availability of certain sizes and configurations is dependent on the design wind load requirement as per AS2047-2014. Check with your North East Glass representative to confirm availability. Bi-fold Doors may be subject to local variation or regulatory requirements.

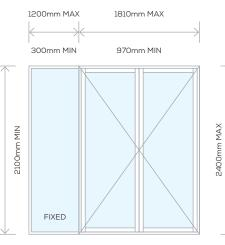


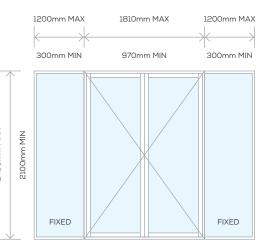
Hinged Doors STANDARD SIZES

The availability of certain sizes and configurations is dependent on the design wind load requirement as per AS2047-2014. Check with your North East Glass representative to confirm availability. Hinged Doors may be subject to local variation or regulatory requirements.

Standard Configurations



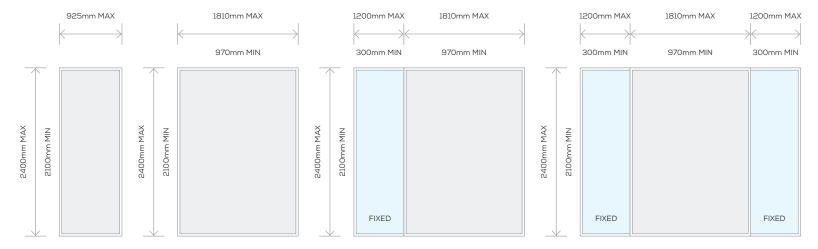




Hinged Door Information

- Standard door leaf widths are 620mm, 720mm, 820mm
- Maximum leaf size 870mm
- · All doors to be supplied with sills
- Operable windows are available as side lites if required
- Hi lites are available subject to confirmation of structural performance

Frame Only Configurations



6 Year Guarantee TERMS & CONDITIONS

North East Glass is a member of the Australian Window Association and as such conforms to an Industry Code of Conduct designed to protect consumers.

Subject to the conditions and limitations below North East Glass guarantees its products against defects arising from faulty workmanship or materials for 6 years from the date of delivery or installation and 1 year on moving parts.

For the purpose of this warranty "the product" can mean a window, door, insect screen, safety screen, Stainless View™ screen, Ali-View™ screen, shower screen, glass splashback, mirror, wardrobe door or shelving product ordinarily manufactured and sold by North East Glass.

Conditions and Limitations

- The product is installed in accordance with the relevant Australian Standards and building practice. Unless otherwise specifically confirmed in writing, North East Glass accepts no responsibility for waterproofing and/or re-sealing of penetrations and such remains the responsibility of others.
- 2 The product has been maintained according to North East Glass maintenance recommendations and has not been subject to misuse, physical abuse, or neglect.
- 3 In respect of window and door products, this guarantee is void if North East Glass insect screens, safety screens, Stainless View[™] screens and Ali-View[™] screens have not been manufactured and fitted by North East Glass installers or personnel nominated by North East Glass.

- 4 Manufacturing standards and tolerances are not deemed defects, nor are industry variations in the colour of aluminium componentry and glass.
- 5 North East Glass accepts no responsibility for glass breakage (except for faulty workmanship or materials). Wire reinforced glass, toughened glass, float glass, laminated glass, mirror glass, framed mirror glass and painted glass is guaranteed against defects and degradation (e.g. desilvering) for one (1) year.
- 6 Moving parts, where applicable, which wear out as part of normal use are guaranteed for one (1) year.
- 7 This guarantee is limited to the repair or replacement of the faulty product at the company's discretion but does not extend to the installation or refurnishing of a replacement product or any other consequential or indirect damage incurred as a result of the defect. Only repairs carried out by North East Glass personnel or authorised North East Glass agents are covered by this guarantee.
- 8 This guarantee is in addition to all other rights and remedies in respect of this product to which you are entitled under the Competition and Consumer Act 2010 (Cth).

Warranty Claims

Claims under this guarantee must be made within one month of the defect arising in the product. Other than as provided by law North East Glass will repair or replace the product to the extent that it is functionally equivalent to the original product supplied.

Copies of documentation showing the purchase date of the product should be included with your written claim and forwarded to the nearest North East Glass office. All warranty claims will initially require a deposit to be paid. After inspection by North East Glass personnel or authorised agents, the customer will be advised if the claim is covered under the warranty. If the claim is under warranty the deposit will be refunded and the product will be repaired or replaced by North East Glass. Otherwise, upon the customer's request, North East Glass will provide a quote to rectify the problem.



For more information contact: **NORTH EAST GLASS 82 Newman St. Wangaratta Vic 3677** PH: (03) 5722 1106 www.neglass.com.au Email: sales@neglass.com.au

https://www.facebook.com/northeastglassptyltc

WINDOWS & DOORS

INSECT & SAFETY SCREENS



Australian Owned & Made Bradnam's products are proudly made in Australia and designed specifically

to meet all Australian conditions.

Product availability, pricing, features, options, sizes, configurations and performance are subject to regional variations, design requirements and building codes.

Images are for illustration purposes only and may not accurately represent the product. Bradnam's Windows & Doors and North East Glass reserves the right to change, alter or delete any aspect of this product without notice.

We recommend visiting a Licensee showroom before ordering to view colour swatches,



Bradnam's Windows and Doors . QBCC Act lic 58885 © Bradnam's Windows and Doors . v10 Nov 2019